





Become a Junior Ranger

Welcome to Indiana Dunes National Park. As you explore, be sure to visit different areas of the park and enjoy your Junior Ranger adventure. From the beach to the farm, and back to the trails, there is much to discover in YOUR neighborhood national park.

Junior Ranger Requirements:



All Junior Rangers must complete the activities with the Junior Ranger hat next to the title. They are on pages 3, 14, and 15.



If you are younger than 9 years old, complete three of the activities with the painted turtle next to the title. Also do the activities on pages 3, 14, and 15.



If you are 9 or older, you must complete five activities with the red fox next to the title. Also, do the activities on pages 3, 14, and 15.

During your Junior Ranger adventure, go on ranger-led tours, read the wayside exhibits, hike trails, and use your observation skills. Return this completed Activity Guide to the Indiana Dunes National Park Visitor Center or the Paul H. Douglas Center to receive your official Junior Ranger badge. Back at home, continue learning about the park



Explore Your Parks

National parks are special places for all people to enjoy. Each of the over 400 national park units in the United States tells a different story. Think of a place near your home that you would like to protect. What is special about it? Draw a picture of your favorite spot, and explain why it should stay just the way it is.

Junior Ranger

My favorite place is:					
It should stay how it is because:					
,					
	Drawing of My Special Place				

What is the mission of the National Park Service?

(You can find a brief version of the NPS mission statement in the park's newspaper, The Singing Sands, and also on the park website.)

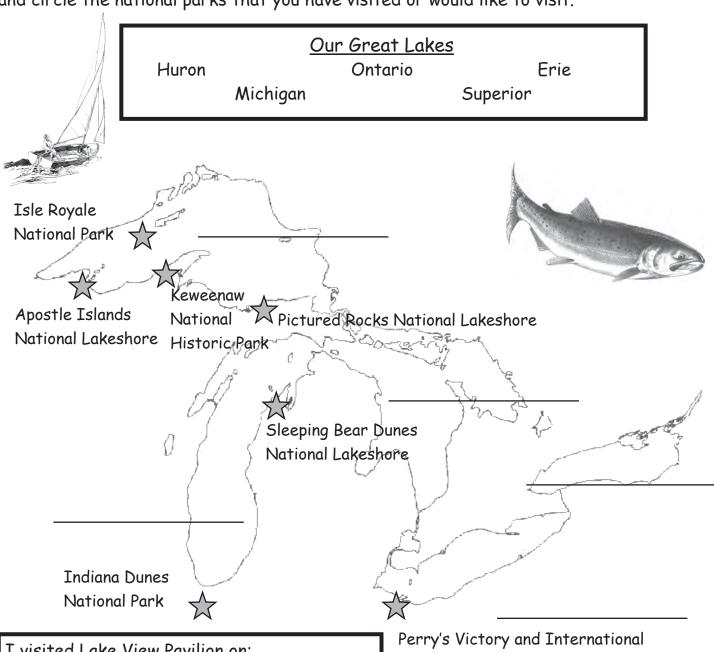
Living Lakes

Where to visit: Lake View Pavilion



People have used the Great Lakes for many different things throughout time. The lakes provide food, water, transportation, and a place to have fun. That is why it is important to preserve the Great Lakes.


To gain an appreciation of Lake Michigan, visit Lake View Pavilion on Lake Front Drive. Color in each of the Great Lakes on the map, record the name of each lake on the line, and circle the national parks that you have visited or would like to visit.



I visited Lake View Pavilion on: Parent's initials: Perry's Victory and International Peace Memorial

Glacier Games

Where to visit: Indiana Dunes National Park Visitor Center or the Paul H. Douglas Center



Although there are no glaciers in the Great Lakes today, these giant sheets of moving ice played a large part in the formation of the area.

Watch the video, Indiana Dunes: Nature's Masterpiece. Fill in the missing words to tell how these lakes were made, using each word only once. Ask a ranger for help if you get stumped.

Basin	Wisconsin	Mile
Ice	15,000	Moraine
Rocks	Glacier	Great Lakes

Imagine that you are standing on the

Glacier nearly

years ago as it moved across northern Indiana. You walk to the edge of the glacier and notice that you are more than one above the ground. As the giant sheet of moves across the land, you see that it is picking up large and other debris. Suddenly, the

starts to melt! Large chunks of ice and rocks that were caught in the glacier fall off and form huge piles around the edges of the glacier. The rocks and soil pile higher and higher as the glacier melts, and soon form a large . The water begins to ill the large that was carved out by the moving sheet of ice. You take a moment to look at this amazing sight before you, and then realize that you are standing on the glacier that helped to carve out the

I watched the video at the visitor center on: Ranger signature:

Footprints in the Sand

Where to visit: Bailly Homestead



The first people to live in and around the Indiana dunes were Native Americans. Potawatomi and Miami Indians relied on the land for food, water, and shelter. Part of the Little Calumet River Trail in the Bailly/Chellberg area was once used as a trade route by Native Americans and early traders.

Take a walk along the trail, and follow in their footsteps by using a special method of hunting called stalking. When an Indian hunting party walked through the woods, they would make a straight line and walk in the footsteps of the person in front. Follow these instructions, and then see if you can sneak up on one of your friends!

First, place the back of your heel on the ground.

Next, roll the side of your foot down from your heel to your pinky toe.

Lastly, slowly place the rest of your foot firmly on the ground.

Do you think you could get food by hunting and stalking? List five animals that you would look for in the dunes if you were out on the hunt with the Potawatomi.

- 1.
- 2.
- 3.
- 4.
- 5.



I visited the Bailly Homestead on:

Parent's initials:

Meet me at the Bailly's

Where to visit: Bailly Homestead



When Europeans came into the Great Lakes region, they set up trading posts along rivers and trails. These trading posts were areas for people of all backgrounds to come together and exchange goods.

Visit the Bailly Homestead. Use the signs of the homestead to help the Potawatomi exchange their traditional tools for modern European tools. Draw connecting lines.

Potawatomi

Bow and Drill (Fire)

Antler (Making Holes)

Stone Axe (Chopping Wood)


Clay Pots (Cooking)

Gourd Containers (Storage)

European

Metal Pin
Glass Jar
Flint and Steel
Hatchet
Iron Kettles

Fur trading cabin at Bailly Homestead



I visited the Bailly Homestead on:

I saw

buildings.

Stroll in the Sand

Where to visit: The Beach



As you stroll along the beach, observe the animals and plants that make their home on the sand. Check off each living thing you see, and answer the questions.

	Dragonfly		Fowler's Toad
	How many legs?		Where does it live?
in.	Six-lined Racerunner)(Ladybug
	What color stripes?		How many spots?
	Spotted Sandpiper What does it eat?		Marram Grass Where does this grow?
	Cottonwood How wide is the leaf?		Wild Grape How long is the leaf?
	Ant lion	4	Herring Gull
	Find its funnel-shaped trap in the sand.		Look for tracks on the beach.

I visited: beach on:

Water Safety

Where to visit: The Beach



Lake Michigan is a very large and powerful body of water. Conditions change often and can sometimes be very dangerous. Before going swimming at any of the park's beaches, you should consider these facts and check conditions for safety.

- 1. Look at the waves. How high are they? Rate them from 1-5 with 1 being no waves and 5 being very tall with whitecaps.
- 2. How hard is the wind blowing today? Rate it from 1-5 with 1 being no breeze and 5 being a strong wind.
- 3. Which direction is the wind blowing from?

 Hint: if you are looking at the lake and the wind is blowing in your face, it is a north wind.
- 4. Do you see any change of color in the water? If you do, what color is it and where do you see it?
- 5. Do not swim without an adult who is comfortable swimming in the lake. Circle your swimming partner.

MOM DAD RELATIVE ADULT FRIEND CHAPERONE

6. Did you bring a lifejacket? YES NO

Since Lake Michigan is not a pool and does not have a flat bottom, it is safest to swim with a lifejacket. There are high and low spots throughout the shallow areas, and a lifejacket will help keep you floating if you step off the edge of a drop-off.



Should You Go Swimming Today?

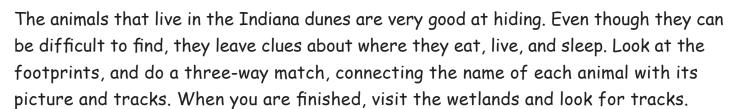
If you gave the waves a rating of three or higher, if the wind is blowing from the north, if white caps are present, and if you see a change of color in the water, there might be rip currents. DO NOT GO SWIMMING.

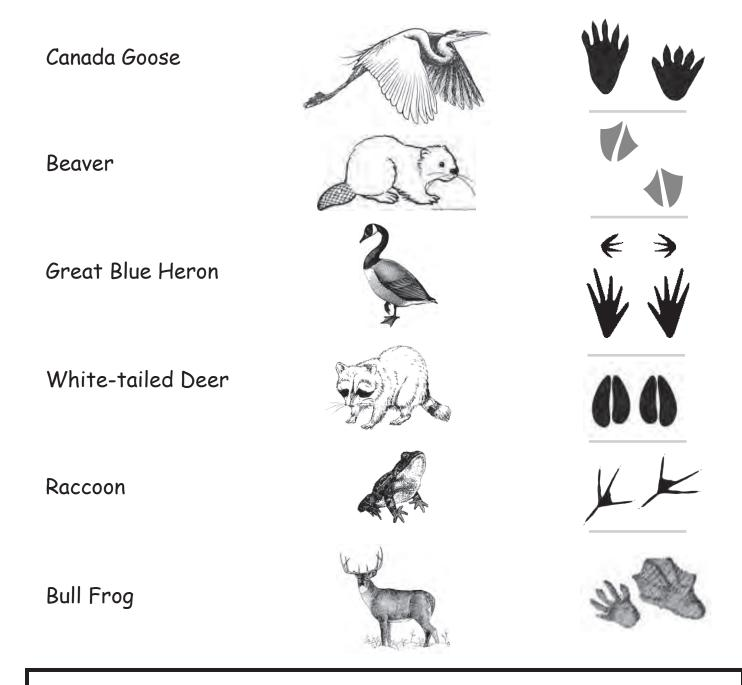
Parent's initials:

Pond Patrol

Where to visit:

Miller Woods, West Beach Wetlands, or the Great Marsh





on

I visited

Secrets of Succession

Where to visit: West Beach Succession Trail



Indiana Dunes National Park is part of one of the largest expanses of freshwater dunes in the world. How were they made?

Walk along the West Beach Succession Trail. Watch the transformation from the lake to the forest. As you explore, order each stage of the dunes by putting the numbers 1-4 on the line next to each description.




Stage #
Jack pines and junipers take root in the sand behind the foredunes and help to create a more stable dune.



Stage #
Black oak and hickory trees begin to grow in the richer soil and create a wooded dune.



Stage #
Cottonwood trees and more diverse plants
begin to grow on the back, or lee side of the
dune. When their leaves fall off, they decay
and make soil that is better for trees and
shrubs to grow in.



Stage #
Pioneer plants, such as marram grass,
spread their roots out under the sand and
catch the sand blowing off the beach.


Discover With Your Senses



Where to visit: One of the park's hiking trails

Indiana Dunes National Park is full of sights, sounds, and smells. Find a trail that you would like to hike. While you are walking, tune into your senses and answer the questions. And remember to always hike with a friend or parent. (Park and trail maps are available at the visitor center.)

- 1. Describe the weather to your friend or parent. Is it cloudy or sunny? Do you feel warm or cold?
- 2. Find three different trees on the trail. Compare the leaves and then draw a picture of each of them in the boxes.



- 3. Look for evidence of animal activity. How many tracks do you see on the Do you see any movement in the trees or in the sky? ground?
- 4. Stop for a moment and listen carefully for sounds. Do you hear the rustling of leaves? What about birds chirping? Talk with your hiking partner about the sounds you hear and what might be making them.
- 5. Take a deep breath through your nose. Do you smell anything special? Tell someone how the smells along the trails are different from the smells at home.

I hiked the:	trail on:
I hiked the:	trail on:

Barnyard Bingo

Where to visit: Chellberg Farm



Welcome to the farm! More than 100 years ago, the Chellberg Farm was owned by Swedish immigrants named Anders and Johanna Chellberg.

Take a tour of the farm with a ranger, or tour the area with your family or friends. Look for the different tools people used to work the land. While you are discovering the farm, check off the things you see.

Field Plow	Fence	Garden	Yoke
Clothes Line	Windmill	Wood Stove	Scarecrow
Water Trough	Sorghum Press	Fire Wood	Barn
Sugar Shack	Chicken Coop	Wagon	Corn Crib



Help out on the farm!

Check with a ranger at the farm or at the Indiana Dunes
National Park Visitor Center to see when there will be a
program at the farm. If time permits, go to the Chellberg
Farm, and participate in the program.
Date:

Walk with a Ranger

One of the best ways to have fun and learn about Indiana
Dunes National Park is to go on a ranger-led program. Go to
the Indiana Dunes National Park Visitor Center or look on-line at
www.nps.gov/indu to find out what activities are taking place during your
visit. Attend one or more with your family. Listen to the ranger; fill in the
blanks.

Name of program:

Date and time of program:

One thing you learned:

Ranger Signature:

OR

Talk with a Ranger

Have you ever wondered what it would be like to be a ranger? Now is your chance to find out! Look for a person wearing a grey and green uniform with a badge and an arrowhead logo on their arm. Introduce yourself, and let her or him know you are becoming a Junior Ranger. Ask these questions and record their response:

What is your name?

How long have you worked here?

What is your favorite part of the park?

What do you like best about your job?

Ranger Signature:



Ranger Junior Ranger Training Camp



Now that you have been all around the park and have completed the activities, think about some of your duties as a Junior Ranger. Read these scenarios, and select the best answer.

While you are on the beach, you see a small group of seagulls walking in the sand. What should you do?

- A. Feed them some of the leftovers from your lunch.
- B. Leave them alone.
- C. Throw rocks at them and chase them away.

Your family is on a camping trip at Indiana Dunes National Park. While you are setting up your tent, you find a set of matches. What should you do?

- A. See if they work and try to light a fire.
- B. Leave them on the ground.
- C. Pick them up and give them to an adult.

You are walking in the woods and see a beautiful wildflower. What should you do?

- - A. Pick it and bring it back to show your friends.
 - **B**. Look at it from a distance and take a photograph.
 - C. Walk off the trail so that you can get a better look.

There are strong winds and a warning for rough water at West Beach. What should you do?

- A. Stay out of the water to avoid dangerous conditions.
- B. Go in the water, but take a flotation device with you.
- C. Pack up and go to a different beach to swim.









Junior Ranger Oath

As a Junior Ranger, I promise to learn about and protect the plants, animals, and history of Indiana Dunes National Park. I will share what I have learned about national parks and will continue to explore our national treasures.

