





# Frederick Douglass Junior Ranger Activity Book



This book belongs to:

## Welcome to National Capital Parks-East!

#### Welcome Junior Ranger!

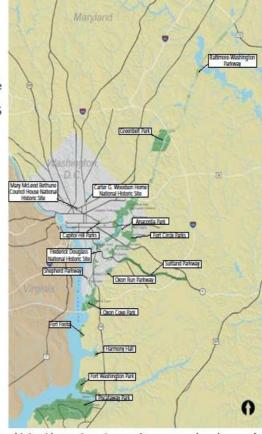
National Capital Parks-East (NACE) welcomes you as a Junior Park Ranger. NACE is one of the many jewels of the National Park System dedicated to conserving resources and providing safe and enjoyable experiences for this and future generations. NACE consists of 16 major park sites, parkways and statues of more than 8,000 acres of natural, cultural, historical and recreational parklands located in Washington, D.C. and Maryland. For more information, visit www.nps.gov/nace.

NACE Jr. Ranger books and programs are stepping stones to learn more about the National Park Service, while making a difference for years to come. Any comments or questions about this booklet or Jr. Ranger programs are welcomed and should be sent to:

Ms. Lori M. Spillman National Capital Parks-East 1900 Anacostia Drive, SE Washington, DC 20020 202-692-6036

lori\_M\_spillman@nps.gov

We thank you for your interest in
National Capital Parks-East and hope that this booklet sparks an interest for you to explore, learn and
protect your national parks.





Alexcy Romero Superintendent

#### Becoming a Junior Ranger



As a Junior Ranger at the Frederick Douglass National Historic Site, you will Learn about the life of Frederick Douglass, Explore his home, and discover how to Protect this historic site.

Follow the instructions on each page. Complete 8 or more activities in this book and return the book to a Ranger in the visitor center, where you will be awarded an official Junior Ranger Badge. Some of the activities require you to visit the Historic Site, but you can skip those ones if you are not able to visit.

Remember that being a Junior Ranger means Learning, Exploring, and Protecting our National Park sites.



If you have any questions feel free to contact the Frederick Douglass National Historic site at:

Frederick Douglass NHS 1411 W Street, SE Washington, DC 20020 202-426-5961 http://www.nps.gov/frdo

Let's have some fun!



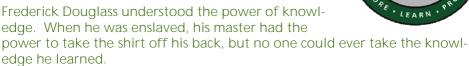
# About Frederick Douglass

Frederick Douglass was one of America's most outspoken African American leaders. He was born enslaved on a plantation in Talbot County, Maryland around 1818. When he was enslaved Douglass was not allowed to attend school, but he knew education was the key to freedom. He took any chance he could to learn and taught himself how to read and write. When he was twenty years old Frederick Douglass made a daring escape from slavery with the help of his first wife Anna Murray.

Once he arrived in the North, Frederick Douglass joined the abolitionist movement, working to end slavery. He became a famous activist, fighting against discrimination towards African Americans and women. Because of his great talent as an orator (public speaker), newspaper editor, and writer, Frederick Douglass became internationally known and respected. He spent his life working for justice and equal rights for all people.

When he was 59 years old he moved to a house he called Cedar Hill, in Washington D.C. After his death in 1895, his second wife, Helen Pitts, made plans to turn Cedar Hill into a museum so people could learn about Frederick Douglass's life and work. Now Cedar Hill is part of the National Park Service, which means all Americans can visit and honor Frederick Douglass's legacy.

#### Books Are Power



Frederick Douglass continued to teach himself and learn new things throughout his entire life. At Cedar Hill, he had a library built to hold his books. He owned over 800 books!

If you visited Frederick Douglass, he would probably ask you about what you like to read! Answer the questions below so you would know what to talk about.

- 1. What is the name of your favorite book?
- 2. Who is the author?
- 3. Why do you like this book?
- 4. When was the last time you visited the library near your home?
- 5. What book would you like to read next?

## Becoming an Orator

An orator is someone who has great skill as a public speaker. Frederick Douglass's powerful speeches

against slavery and racism moved many Americans to join his cause.

An orator's most important tool is his voice. Follow the instructions below to learn how to use your voice like an orator.

- Say Frederick Douglass as loud as you can
- Say Frederick Douglass as soft as you can
- Say Frederick Douglass as sad as you can
- Say Frederick Douglass as mad as you can
- Say Frederick Douglass as slowly as you can

Now you are ready to practice your oratory skills. On the next page is part of a speech Frederick Douglass gave against slavery. Using the symbols above, mark which words you would say loudly, softly, sadly, mad, or slowly.

Practice giving this speech, and then let an adult or Park Ranger hear you deliver your oratory. Remember: your voice must be POWERFUL!



From the speech "What to the Slave is the Fourth of July?" delivered July 5, 1852

"Whether we turn to the declarations of the past, or to the professions of the present, the conduct of the nation seems equally hideous and revolting. Standing with God and the crushed and bleeding slave on this occasion, I will, in the name of humanity which is outraged, in the name of liberty which is fettered, in the name of the Constitution and the Bible, which are disregarded and trampled upon, dare to call in question and to denounce, with all the emphasis I can command, everything that serves to perpetuate slavery the great sin and shame of America!"

#### **Douglass's Autobiography**

Another way that Frederick Douglass taught people about the struggle against slavery was through writ-

ing. He wrote his autobiography, or the story of his life, which told about his life in slavery, his escape, and his work as an abolitionist.

Instructions: Match the number to the letter in the key to discover the title of Frederick Douglass' autobiography.

	19	26	13	13	 26	6	 17	7	18		_	15		6	10	18		4	17	15	18	
 			_	_ 18	_	_ 18	13	17	7 8			-	4		_ 16	_	_					 _ 19
										_			_	_					_			
			26	12	18	13	17	' 8	2	6	19		2	2	4	26	7	1	8			

KEY

Α	В	С	D	Е	F	G	Н	I	J	K	L	M	Ζ	0	Р	Q	R	S	Т	U	٧	W	Х	Υ	z
26	11	8	14	18	15	3	10	17	9	23	4	12	19	2	5	1	13	22	6	16	7	20	25	21	24

## Your Autobiography



Instructions: Answer the questions about yourself to create your own autobiography.

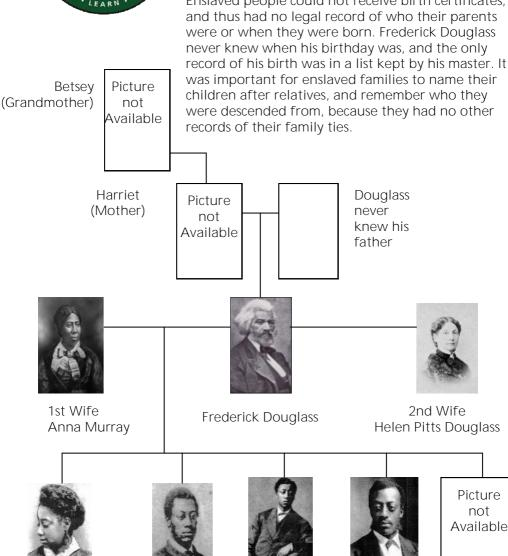
1.	Where and when were you born?
2.	Who do you live with?
3.	Do you have siblings?
4.	What are your three favorite holidays?
5.	What is the name of your school?
6.	What is your favorite subject in school?
7.	What are you passionate about?
8.	What do you want to be when you grow up?



#### Frederick Douglass's

#### Family Tree

Enslaved people could not receive birth certificates, never knew when his birthday was, and the only was important for enslaved families to name their were descended from, because they had no other records of their family ties.



Rosetta Lewis Frederick, Jr.

Available

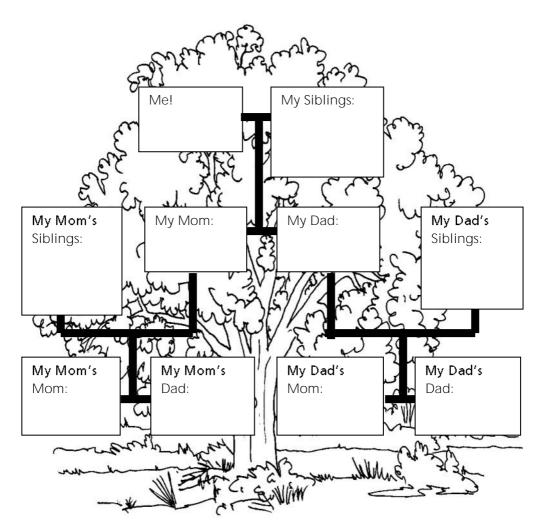
Charles

**Annie** 

#### Your Family Tree

Do you know who you are descended from? Try to fill out this family tree. You will probably have to talk to your parents and grandparents in order to finish the tree. This is a great way to learn about your family!

RRANGA





#### Working Together

Frederick Douglass worked with a number of people to help with his mission to end slavery and gain voting rights for women. Can you match these famous people with their descriptions?

Born a slave and helped free other slaves using The Underground Railroad

Elizabeth Cady Stanton

An abolitionist and editor of *The Liberator* newspaper

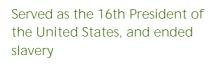


Abraham Lincoln

Leader of the women's rights movement



Harriet Tubman





William Lloyd Garrison

### Visiting the Historic Site

You can learn a lot about Frederick Douglass's life from the exhibits in the visitor's center at the Frederick Douglass National Historic Site. Look around the exhibit and see if you can find the answers to these questions.

1. —	How did Frederick Douglass help people to e	escape slavery?
2.	What was Frederick Douglass' first newspap	er called?
3.	Who were two of the first men to join the 5 Massachusetts Regiment during the Civil Wa	
4.	What did Mary Todd Lincoln send to Frederi	ck Douglass?
 5. 	How tall was Frederick Douglass?	



#### **Inside Douglass's Home**

Instructions: Draw a picture of your favorite objects in Frederick Douglass's house.

1. Why did you choose these objects?

2. What do these objects tell you about Frederick Douglass?



#### Inside Your Home





1. Why did you choose these objects?

2. What do these objects tell people about you?



#### Artifacts at Cedar Hill

An artifact is anything that a human has made or used.

Instructions: What do these artifacts tell us about Frederick Douglass' life at Cedar Hill?









### Matching Artifacts



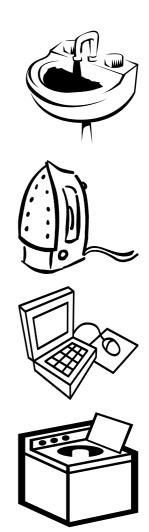
Instructions: Draw a line matching the artifacts used in the Frederick Douglass House to objects we use today. Please feel free to color the objects.











# OR RANGER THE OR RAN

#### Health and Fitness

Frederick Douglass believed it was important to keep both your body and mind in shape. He exercised on his front lawn and walked five mile to his offices in D.C

every day. Can you keep up with Frederick Douglass's workout? Check the box after completing each exercise activity.

2. Do 5 push ups  3. Jog in place for 60 seconds  4. Do 5 sit ups  5. Do 20 arm circles  Fitness Challenge: There are 85 stairs from the street to Frederick Douglass's front door!  6. Walk up 85 stairs	1. Do 20 jumping jacks
4. Do 5 sit ups  5. Do 20 arm circles  Fitness Challenge: There are 85 stairs from the street to Frederick Douglass's front door!	2. Do 5 push ups
5. Do 20 arm circles  Fitness Challenge: There are 85 stairs from the street to Frederick Douglass's front door!	3. Jog in place for 60 seconds
Fitness Challenge: There are 85 stairs from the street to Frederick Douglass's front door!	4. Do 5 sit ups
to Frederick Douglass's front door!	5. Do 20 arm circles
6. Walk up 85 stairs	9
	6. Walk up 85 stairs





#### Douglass Word Search



Instructions: There are 15 words related to Frederick Douglass hidden in the puzzle below. Circle each word as you find it. Words may be listed straight, across, up, down, backwards, or diagonally.

С	Α	С	Τ	I	V	I	S	Τ	Q	Р	D	Υ	I	٧
Υ	Α	ı	Ν	U	Χ	Ο	Υ	W	U	F	В	Α	С	M
Z	D	В	S	Υ	V	G	Н	R	Χ	R	U	M	W	Α
L	G	0	0	D	K	С	W	I	Q	Е	Α	В	Т	R
S	Ε	С	U	L	Χ	Ε	0	Т	Н	D	D	Α	N	S
Т	F	Z	S	G	I	U	Υ	Ε	Υ	Ε	V	S	Υ	Н
Α	S	Ε	Н	J	L	Т	Z	R	V	R	О	S	Ν	Α
Т	Т	Ν	Υ	F	Q	Α	I	С	Н	I	С	Α	Α	L
Ε	R	W	J	J	F	I	S	0	Ε	С	Α	D	R	0
S	U	J	G	Z	Α	R	В	S	Ν	K	Т	0	R	S
М	G	0	J	٧	Ν	W	Ε	Z	Ζ	U	Ε	R	Α	С
Α	G	R	Н	0	V	Ο	Т	Ε	С	0	Q	W	Т	K
Ν	L	٧	٧	Н	M	Ν	С	K	D	G	Н	G	ı	R
В	Ε	Ε	D	I	Т	Ο	R	Υ	R	0	Т	В	V	В
0	R	Α	Т	0	R	Ρ	W	U	J	Ρ	M	Ζ	Ε	Ε

ABOLITION ACTIVIST ADVOCATE AMBASSADOR DOUGLASS EDITOR
FREDRICK
FREEDOM
MARSHAL
NARRATIVE

ORATOR
STATESMAN
STRUGGLE
VOTE
WRITER

# OR RANGER

What you will need:

Scissors

Hill?

Tape

#### Protecting Cedar Hill

Dark Construction Paper A Sunny Window

The artifacts at Cedar Hill are priceless, and over 100 years old. In order to protect the artifacts, the house is kept a constant temperature, and no bright lights, such as camera flashes, are allowed.

Instructions: To find out why bright lights are not allowed inside the historic house, do the following experiment.

Ins	tructions:
1.	Cut out the shape on the next page, or design your own shape. It just need to be a solid design and black.
2.	Tape the shape on a piece of dark construction paper. Use just a little bit of tape, because you will remove the shape later.
3.	Tape your picture in a sunny window, and leave it there for one week

4. After several days, take you picture down and remove the shape from

Why do you think no bright lights are allowed inside Cedar

the construction paper. What happened?





#### Checklist



Use this checklist to keep track of your points. Put a check beside all of the activities that you have completed. After you complete at least 8 of the 14 activities in the booklet, fill out the information at the bottom with an adult. Then cut out this page and turn it over. Fold on the lines, tape the flap down, add a stamp, and drop it in the mail. A Park Ranger will review your work and send you your official Junior Ranger material.

#### Activities

Escape to Freedom	Working Together						
Books are Power	Visiting the Historic Site						
Becoming an Orator	Inside Douglass's Home						
Douglass's Autobiography	Inside Your Home						
Your Autobiography	Artifacts at Cedar Hill						
Frederick Douglass's Family Tree	Matching Artifacts						
Your Family Tree	Health and Fitness						
Douglass Word Search	Protecting Cedar Hill						
Complete this	part with an adult						
Junior Ranger's Name: Address:							
Email:							
I certify that the person named abor completed the tasks necessary to be ered a Frederick Douglass National H Site Junior Ranger.	consid- Mailing List for updates on park events, check this box.						
	This information will not be shared with any third parties.						

Tape Closed Here	
Faldlian	
Fold Here	
<u> </u>	<b>Don't</b> Forget A Stamp!
<u> </u>	
Frederick Douglass NHS 1411 W Street, SE Washington, DC 20020	

Fold Here